Advanced Rural Eco Housing

Neill Lewis and David Olivier

The ENERGY SHOWCASE Project

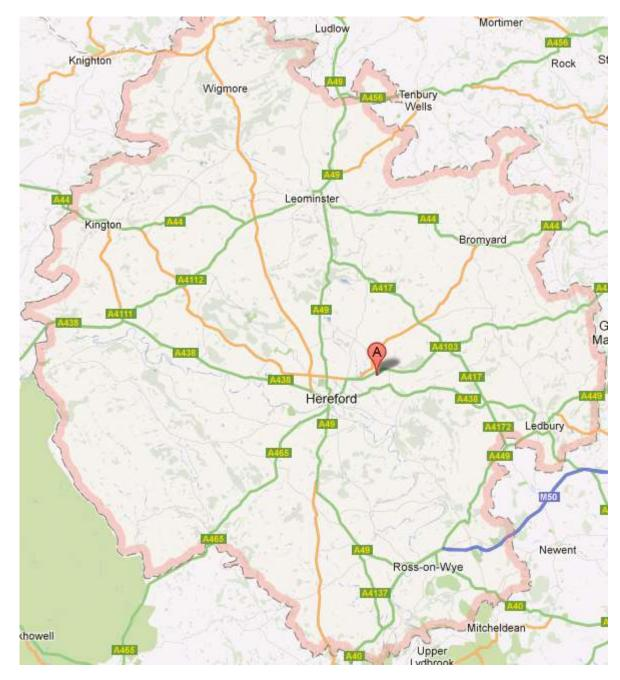
Herefordshire

Herefordshire

A small, agricultural county in the southwest Midlands. Population 178,000. Land area 2,180 km².

The most sparselypopulated county in England.

http://www.herefordshire. gov.uk/docs/research/hfds facts_figs.pdf



Lyonshall

Small village 15 km W of Leominster, 25 km NW of Hereford 80 km WSW of Birmingham.



Aerial Photograph

Picture from Google maps



The ENERGY SHOWCASE Project

Summary

- Named after a 1980 project in Canada. Inspired by and recognises the lead set by Canada, followed by USA, Sweden and Denmark, in work on energy-efficient and solar-heated buildings after the oil crises of 1973 and 1979. This predated the development of the Passivhaus Standard.
- A 110 m² detached "cottage" on a rural 1,300 m² plot. The only mains services are electricity and telephone. Water is from a borehole. There is no mains gas or drainage. A very standard situation for rural parts of the county. There was no particular desire for autonomy, but the nature of the site dictated certain patterns of servicing and ruled out others.
- The site had detailed planning permission for a replacement dwelling. After a reapplication, this was successfully amended to permit the rear façade to face due south.
- The building will eventually produce all its energy from renewables, mostly solar, as follows:

Passive solar space heating; An experimental passive solar water heating system; Solar electricity for ventilation, lights & appliances, but this is interchanged with the national grid; solar is not used preferentially. Biofuels for cooking.

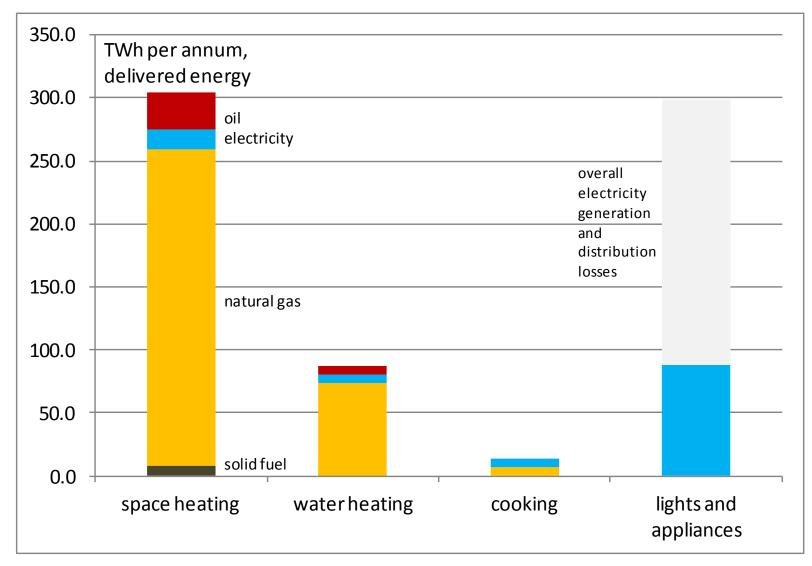
The ENERGY SHOWCASE Project

Aims

- Minimal use of purchased energy for space heating, without reductions in comfort.
- Similarly for water heating, after the solar system is complete.
- Drastically reduced electricity consumption, via the use of extremely energyefficient large and small electrical appliances, lighting and mechanical ventilation systems, and by not cooking with electricity.
- Approx. 50% lower embodied energy and embodied CO_2 than a normal new house, despite the use of high thermal capacity, long-lived construction.
- Low if not zero use of materials with particularly adverse environmental impacts; e.g., lead, PVC, other halogenated hydrocarbons, toxic wood preservatives, "synthetic" paints, aluminium.
- Much-reduced maintenance and running costs via the use of durable claddings and finishes.
- An attractive and comfortable building which blends into the countryside of the English-Welsh border.

UK Domestic Energy Use, 2009

The baseline



View of the North Roof


A "catslide". Clad in reclaimed, mostly purple Welsh slates. Fixed with Belgian stainless steel slate hooks and stainless steel screws. A more secure fixing than nails in high winds and permits the re-use of very old slates.

Two rooflights of an experimental design, giving greatly reduced heat loss. The larger one is above the house stairwell; the smaller one is above the porch.

The outer portion of both lights comprises a single pane of toughened low-e glass, an oak frame and stainless steel flashings.



Another View of the North Roof



View of the South Roof

Clad in ten toughened or heat-strengthened glass panels 1,180 x 2,950 mm:

- 1. Four panels made in Germany contain photovoltaic cells for electricity generation.
- 2. Two panels are blank.
- 3. Four panels will comprise part of the experimental solar water heating system.



The glazing bars between the panes are stainless steel. This has a lower embodied energy and longer life than the more common aluminium.

The lean-to greenhouse adjacent to part of the ground floor is not yet constructed.

External View of the Windows

Made by Thermotech Ltd. of Ottawa, Canada, who have been producing very highperformance glazing since 1991-92. Krypton-filled, double lowemissivity, warm-edge triple glazing, in insulated pultruded fiberglass frames. Very low frame profile, seen in elevation, hence higher passive solar gains than the majority of even today's European-made energyefficient windows.



Some Views of the Interior

Left - The staircase, clad with green Lake District slate. The solid balustrade is topped with blue sandstone offcuts. The hall floor is clad with orthogneiss offcuts. *Right* - The kitchen floor, clad with granite offcuts from a kitchen worktop manufacturer. Had this material not been salvaged, it would have gone to landfill, as would another 70 m² of stone which is used elsewhere, internally and externally.

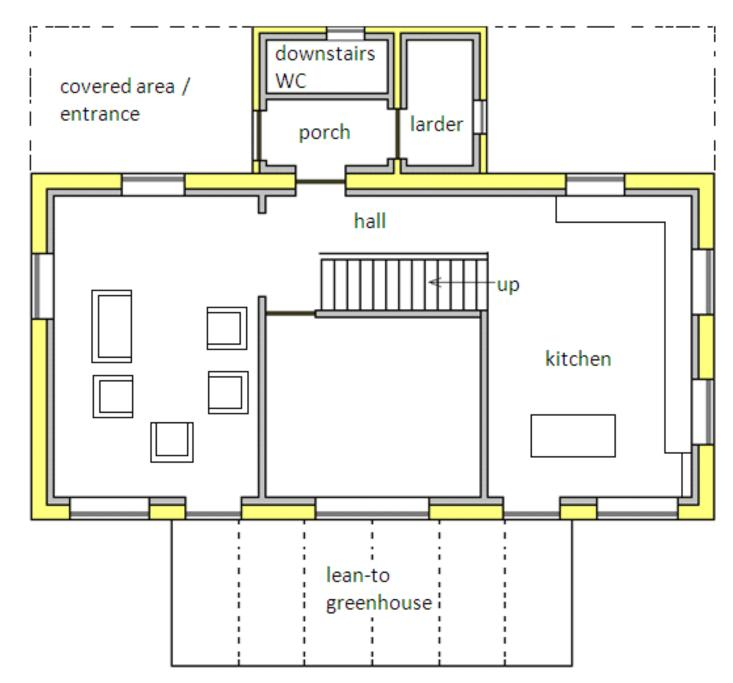
Note: Views of the construction site. May not fully reflect the appearance of the finished house.





Ground Floor Plan

A long, thin house with its principal rooms facing due south. Better thermal performance than a more compact plan.



Services Installation Underway

Left - Cold water piping Centre - Hot water piping Right - Ventilation duct

The small pipes in the picture are associated with the solar water heating system.

The same riser also now contains 230 V AC wiring and 290 V DC wiring from the roof-mounted PV system to the inverter.





230 V AC Wiring Underway

100% PVC- free, screened cable. Partly for EMF reduction, also to avoid interference with data cables.

Seemed to present a great challenge to existing suppliers. Long delays were encountered on orders for seemingly simple specifications.

Space Heating Energy Use

- House to be heated by passive solar and internal gains. No space heating system installed. Predicted standard of thermal comfort; e.g., hours below 20°C, on a par with an existing UK home with a conventional heating system.
- Factors contributing towards this goal:
- (a) Very high thermal insulation;
- (b) Very high thermal capacity;
- (c) Very draughtproof construction; max. 0.4 ac/h @ 50 Pa;
- (d) Mechanical ventilation with heat recovery, including an earth-buried tube to preheat fresh air in winter and precool it in summer, with novel techniques to augment the winter preheat;
- (e) Windows on the south façade which gain more heat than they lose, even in a grey and gloomy December or January in southern England;
- (f) Other techniques.
- Early dynamic computer modelling used historic Kew weather data. Since cross-checked with other more local temperature records and solar radiation data in the Meteorological Office's records.

The Sources of Thermal Capacity

Structure, including stairs and underfloor fill 85%						
Floor finishes	9%					
Plaster	2%					
Other, including f and fittings	fixtures 4%					

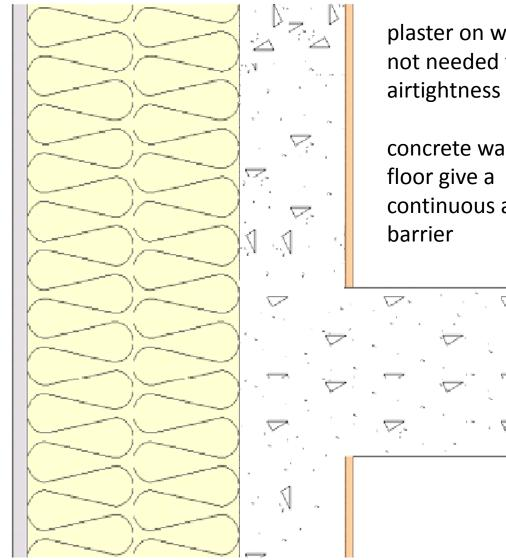
Ele	ment	Thermal Capacity		
		kWh/K	%	
1	In <u>sity</u> concrete walls and floors	36.8	51.5	
2	Dense <u>blockwork</u>	8.9	12.5	
3	Fill under ground floor	14.4	20.1	
4	Stone flooring and screeds	5.8	8.2	
Sub	o-total, items 1-4	66.0	92.2	
5	Plaster	1.3	1.8	
6	Concrete stairs	0.4	0.6	
7	Masonry balustrades	0.3	0.5	
8	Tiled kitchen, bathroom and other walls	0.3	0.4	
9	Water storage wall, office	0.2	0.3	
10	Stone window sills	0.1	0.2	
11	Stone <u>skirtings</u> downstairs	0.1	0.1	
12	Kitchen worktop and units	0.1	0.2	
13	Plasterboard	0.0	0.1	
14	Timber T&G floors on battens	0.4	0.5	
15	Stone shelving and kitchen unit plinths	0.1	0.1	
16	Kitchen unit plinths	0.1	0.1	
Sub	-total items 5-16	3.3	4.7	
16	Fitted furniture and house contents	1.6	2.2	
17	Other finishes and components	0.5	0.7	
16	TOTAL	71.6	100.0	

First Floor Construction Detail

Schematic

Showing the externally-insulated and rendered in situ concrete structure.

The structural engineers were asked to reduce the volume of reinforcement steel to a minimum. The resulting concrete is 40-50% less energy-Intensive than fired Clay bricks, measured $\ln kWh/m^3$.



plaster on walls not needed for

concrete walls and continuous air

Water Heating Energy Use

- A novel, building-integrated passive solar water heating system on the second floor, within the slope of the pitched roof. Directly fed by pressurised incoming water, with medium-term heat storage.
 Construction of the system is in progress. Expressions of outside industrial interest would be welcome.
- System design based *inter alia* on pioneering work by solar engineer Norman B Saunders in Weston, Massachusetts, USA from 1965 to 1995. His research and practice was popularised by the physicist Prof. William A Shurcliff, of Harvard University, Cambridge, Massachusetts, who worked in the solar energy field for 37 years after his "retirement" at 60.
- Aims for a solar fraction in the high 90s%, avoiding the need for major use of stored fuel; i.e., LPG or in future bio-DME. Hot baths in December?

Electricity Use for Lighting

- Will use ~97% fluorescent lighting, concealed by appropriate shades / luminaires. ~3% from LEDs in a few spotlights, task lights; e.g. in cooker hood.
 <1% from halogen outside lights; the logical next step on these is not to fit LEDs but to fit energy-efficient PIR circuitry.
- Efficacy in lumens per watt (lm/W) including control gear = 100 lm/W for T5 fluorescent lamps (modern sizes 13, 19, 25 & 32 W), 55-70 lm/W for two-limb compact fluorescent lamps (CFLs) and 12-15 lm/W for GLS lamps.
- Present LEDs provide 40-50 lm/W if sized to give adequate light at the end of their 25,000-50,000 hr life. They excel at replacing halogen downlighters/spots, as long as those used have an adequate colour rendering index.
- Shades/luminaires with efficiencies (LORs) in the range 75-90%, not the common 30-70%.
- Overall target = lighting electricity consumption 86% below the UK average of ~1,000 kWh/year in a dwelling of the same size and occupancy pattern. Same amount of light, seven times the energy efficiency.

Energy Use for Cooking and Domestic Electrical Appliances

- With extremely energy-efficient electrical appliances and ventilation, a 1.2 kW(e) roof-integrated photovoltaic (PV) system will produce slightly more electricity than the house consumes, on an annual average basis. Estimated electricity generation = 1,020 kWh/yr, consumption = ~900 kWh/yr. For instance, the refrigerator-freezer intended to be used consumes 129 kWh/year as opposed to a typical 500 kWh/year.
- The house is connected to the national grid. In the long term, PV as produced here is expected to be just one of many different renewable electricity sources contributing to the UK national grid.
- Fossil propane for cooking, approx. 500 kWh/yr, until equivalent biofuels; e.g., DME, <u>www.biodme.eu</u>, are available in the UK.
- Residual CO₂ emissions offset by on-site CO₂ sequestration measures. In the fossil fuel stage, a combination of *clean* fossil fuel combustion and biological CO₂ sequestration is considered less environmentally-damaging than small-scale wood combustion.

Electricity Use for Ventilation

- Mechanical ventilation and heat recovery (MVHR) system based on energyefficient backward-curved fans, a low pressure drop ductwork system, generouslysized silencers and F8 particle filters. Estimated thermal efficiency 84/92/96% at high/normal/low air flow. Note that high thermal efficiency is not worthwhile if it only comes at the expense of a poor specific fanpower.
- Site-built air-to-air heat exchanger of recycled glass tubes, formerly used in an East Anglian maltings. Very low pressure drop versus equipment on the market, even "Passivhaus"-certified systems. Constructed, some of system incomplete.
- Displacement ventilation layout, to give an improved ventilation efficiency and fresher internal air per unit of airflow.
- Earth preheating tube for intake air, based on prior experience in, *inter alia*, Germany and Switzerland. Two novel features incorporated to give a higher level of winter preheating, especially in "coldwaves", and an improved summer cooling performance in heatwaves.
- Projected specific fanpower 0.12 Wh/m³. This is one-quarter that of Passivhauscertified MVHR systems (0.45 Wh/m³) and one-tenth that of normal to poor UK systems (1.0-2.0 Wh/m³).

Acknowledgements

Support and contributions so far from the following organisations, companies and individuals towards the project are acknowledged with thanks:

The Paget Charitable Trust. The Naturesave Charitable Trust. Altechnica, Milton Keynes. J J Rann Associates, Leominster. Jay Webb, Fenestration Associates, Meriden. Allan Pearce, Structural Engineer, Ledbury. Frank Hemming, Hereford. Pilkington Glass Ltd., St. Helens. Thermotech Windows Ltd.. Ottawa, Canada. Enermodal Engineering Ltd., Kitchener, Canada. Advanced Glazings Ltd., Sydney, Nova Scotia, Canada. ACL Sheet Metal Work Ltd., Hereford. Burlington Stone Ltd., Lancs. Durox Ltd., Essex. Fagerhult Lighting UK Ltd., London

Green Building Store Ltd., Huddersfield. Naylor Clayware Ltd. Knauf Drywall Ltd. Kingspan Ltd., Pembridge. Springvale Polystyrene Ltd. Monarflex Ltd., St. Albans. UPM Kymmene Ltd., Herts. Glazpart Ltd. Sika UK Ltd. Stealth Fibres Ltd. Alfas Ltd. Roto-Frank UK Ltd. Ancon Clark Ltd., Sheffield. Sirhowy Valley Reclamation, Tredegar. UK Marble Ltd., Hereford. Robert Scott, Chartered Surveyor, Joe Moynihan, Knighton. Bromyard Gary Burton, Burton and Co., Woofferton.

Peter Cripwell Associates, Hereford and Almeley. O'Brien and Price, Cheltenham Wortmann Roofing, Hereford. Barrie Morgan, Bircher Giles Boardman, Hereford Arthur Gibson, Eardisley. Jake Carpenter, Monmouth. lan McLeod, Kington Simon Oxford, Hereford Richard Barnes, Monkland. Trevor Smith, Luston. Martin Aubrey, Kington Hyde Bros., Woofferton. Kevin Village, Lawton Cross. Leslie Pigg, Ashton. Ian Macleod, Kington. Kenny Bellerby, Hereford. Gus Collins, Orleton. Usk Sawmills Ltd. Diespeker Ltd, London.

The Cropthorne Automomous House

Worcestershire

Cropthorne

Small village 20 km E of Worcester, 5 km W of Evesham 50 km S of B'ham



The Finished Building from the South-West



Following three pictures are by either Neill Lewis, Chartered Architect or Mike Coe

From the South-East



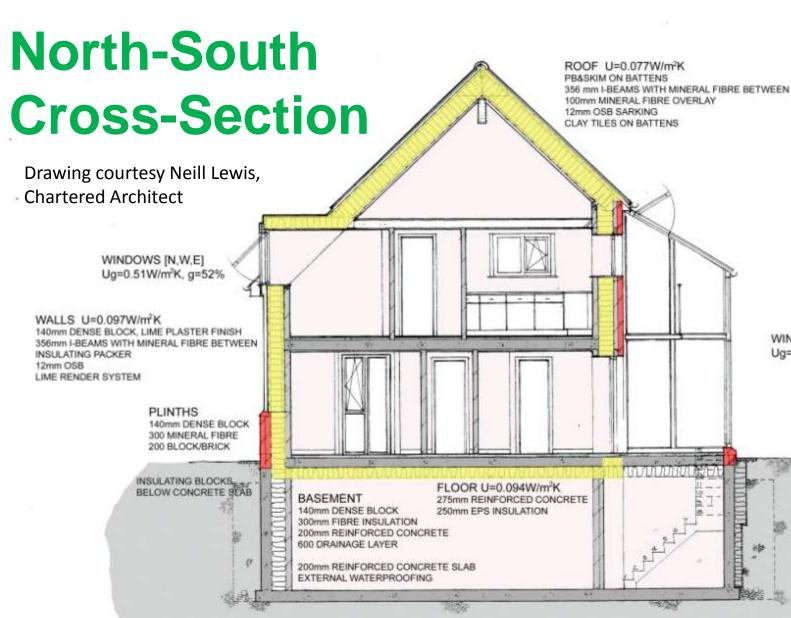
Some of the Thermal Capacity Being Installed



Some More Thermal Capacity

Internal Wall of Scrap Electric Storage Heater Bricks





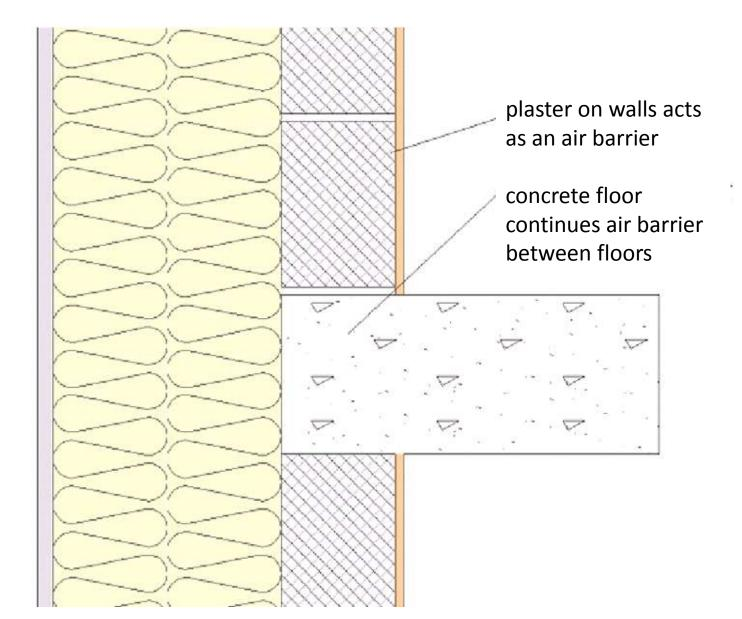
the state

WINDOWS [S] Ug=0.6W/m²K. G=65%

First Floor Construction Detail

Schematic

Externallyinsulated and rendered structure. Dense aggregate concrete block walls and *in situ* concrete floor



Thermal Modelling with PHPP

Predicted Space Heat Consumption 8 kWh/m²yr at 20⁰C.

Based on extremely energy-efficient lights and appliances. Lower if temperature fluctuations are permitted.

	Workbook Views	Sho	w/Hide	Zoom	Window						
A	В	C D	E F	G H I	J K	L M N	0 P	Q			
1	Passive House Verification										
2	Building: House for Mike Coe and Lizzie Stoodley										
3	Location and Climate:	Cropthorne,		Stratford also corrected fo	r cooll color reflector	no standard climate					
4 5 6	Street:	cropenorne,	nores.								
6	Postcode/Citu:										
7	Country	UK									
8	Building Type:	Detached ho	ouse								
9		5									
10	Home Owner(s) / Client(s):	Mike and Li	zzie Coe								
11	Street:										
12	Postcode/City:	Evesham									
13						1					
14	Architect:	Neill Lewis	3								
15	Street:	Kings Road									
16	Postcode/City:	Malvern									
17 18	Mechanical System Consultant:	Green Build	ling Store			1					
19	Street:	Attn Andrew									
	Postcode/City:					Internal Heat Sources					
20 21	, constanting,										
22	Year of Construction:	2008				Building Type	Residence				
23	Number of Dwelling Units:	1		Indoor Temperature: 20	. <mark>0</mark> .c	Type of Values Used	PHPP-Calculation				
24	Enclosed Volume V,:	372.4	m ³	Internal Heat Sources: 0.	U		Complete neight in this work				
25	Number of Occupants:	2.0		·		Planned Number	of Occupants:				
26						2	Planning 💽				
27	Specific requirements with reference to the treated flo	or area.]					
28	Treated Floor Area:	151.80	m²								
29	Heated Hoor Area.	1			rtificate: met?	9					
30		Applied:	Monthly Metho	_		Verification:	Monthly Method				
31	Specific Space Heat Requirement:	8	kWh/(m²a)	15 kWh/(m²a) 🖌		Specific Heat Requirement, Annual Me	thod 7.8			
32	Pressurization Test Result:	0.40	h ⁻¹	0.6 h ⁻¹	Chadiaa Veeti		Specific Heat Requirement, Monthly M				

🛚 🔸 🕨 📝 Chart1 🕽 Verification / Areas / U-List / U-Values / Ground / Windows / WinTyp / Shading / Ventilation / Annual Heat Requirement / Monthly Method / Heat Load

For further information, please contact:

David Olivier, BSc MEI MASHRAE

Principal

ENERGY ADVISORY ASSOCIATES

1 Moores Cottages, Bircher, Leominster, Herefordshire, England, HR6 0AX

Tel.: (01568) 780868. E-mail: <u>info at energyadvisoryassociates.co.uk</u> Web: <u>www.energyadvisoryassociates.co.uk</u>

Text copyright EAA © 2012. Pictures copyright EAA © 2008-12 unless otherwise stated.

All rights reserved. No distribution or copying without the publisher's prior written permission.